

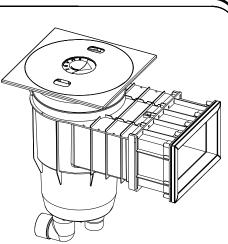
Emaux Standard Wall Skimmer Box. EM0050

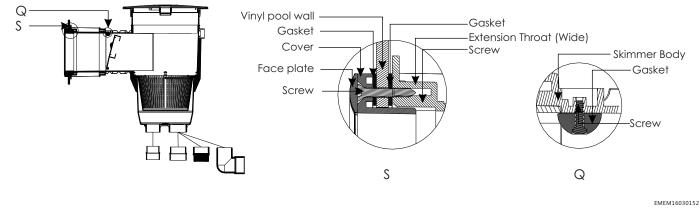
 Made of ABS thermoplastic, UV coated to give excellent strength and durability, the Emaux standard wall skimmer boxes are suitable for all types of domestic swimming pool installations. Each unit has in-build

E

naux

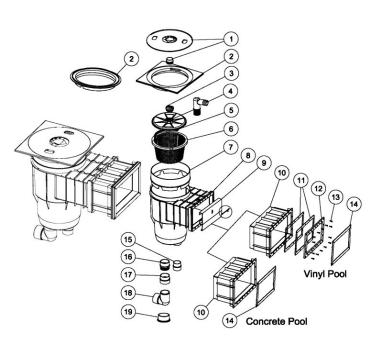
water technology





1-2

Layout showing available parts for EM0050.



Key No.	Part No.	Description	
1	89150509	Lid (Blank)	
1	89150509	Lid (Emaux)	
2	01211035	Round Dress Ring	
2	01211036	Square Dress Ring	
3	01051023	1.5" Plug	
4	01050007	90° Vacuum Hose Connector	
5	01051180	Vacuum Plate	
6	89150501	Basket with Plastic Handle	
7	01050004	Extension Ring	
8	89150503	EM0030 & EM0040 & EM0050 Skimmers Body	
9	89150502	Weir Door	
10	01050023	Extension Throat for Vinyl pool	
10	01050032	Extension Throat for Concrete Pool	
11	02020021	Gasket	
12	01051184	Frame	
13	03011300	M5.5 x 35 AISI316 Screws	
14	01051185	Face Plate	1
15	01170009	1.5" Union Convertor (from Metric to Imperial)	1
16	01170007	2.0" Threaded Union	1
17	01170008	2.0" Union Convertor (from Metric to Imperial)	
18	01170023	2.0" Elbow Union	
19	01013123	2.0" Plug	1

Installation details.

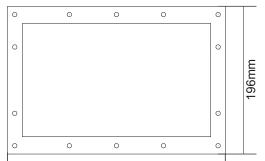
- Skimmer box to be mounted horizontally
- Use the template sheet provided to drill or punch the holes required on pool wall
- For the convenience of installation, use the double sided tape to hold the gasket in place on the pool wall surface, make sure the holes are aligned.
- Ensure fascia gasket is secured with stainless steel screws (supplied) and sealant applied around opening to ensure it is water tight.

water technology

- Pack sand or material around skimmer box during pool installation, care must be taken when using heavy machinery. Secure pipework with back fill as needed.
- Install as per latest Standard of the local authority.

Specifications

Model No.	Overall Height	Depth	Weight
EM0050	582mm	483mm	5.11kg / 4.69kg



289mm

Use the doubled side tape to fix the gasket to the pool wall.



www.emauxgroup.com