

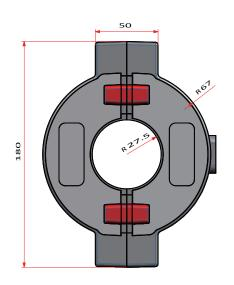
LZCK-55

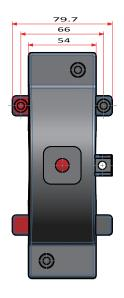
Outdoors Split Core Current Transformer

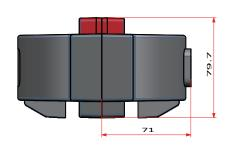
LZCK series current transformers are applicable for AC power system 35kV and measurement of current of power supply equipment below 10KV also can be used for microcomputer protection. This type of current transformer employs imported silicon steel which with high permeability as magnetic material, has the characteristics of Small magnetic circuit loss and can be split, its semicircular core and secondary windings employ high quality epoxy resin vacuum, casting in plastic-case which is flame retardance anti-moisture, stable performance, no maintenance.



Outline drawing







Parameters

| Technical parameters | | | | | | |
|--------------------------------|--|--|--|--|--|--|
| Standards | IEC60044-1; IEC 61869-2; NTC 2205; GB1208-2006; ANSI C57.13 | | | | | |
| Accuracy Class | 0.5S, 0.5%, 1%, 3% | | | | | |
| Range of primary rated current | 100-1500A | | | | | |



| Technical parameters - continued | |
|---|-------------------------------------|
| Range of Rated load | ≤10VA |
| Rated frequency | 50/60Hz |
| Rated secondary current | 5A or 1A |
| Rated short-time thermal current | 40kA, 1S |
| Rated continuous thermal current | 150%l1n |
| Secondary winding power frequency withstand voltage | 3kV, 1min |
| Safety Factor Rating | (FS) <10 |
| Output signal | 1A, 5A, 333mV, 1V or 5V(customized) |
| Cable length | 2.5m, 5m, 10m(customized) |

Flame retardant ABS plastic shell inside, jaw waterproof apron.

| Mechanical parameters | |
|-------------------------|------------|
| Aperture (mm) | Ф55 |
| Dimensions (W×D×H) (mm) | 180×138×52 |
| Weight (kg) | 2 |
| Working conditions | |

| Working conditions | |
|-------------------------------|---|
| Operating temperature | -35°C to +65°C, average not exceeding +40°C |
| Storage temperature | -40°C to +70°C |
| Ingress Protection | IP65 |
| Environment | outdoors or indoors |
| The Height of above sea level | 0-3000m |
| Conditions | No existence of severely begrimed, erosive and radioactive gas in the air. Continuous working under the rated current is allowed. |

Selection guide

| Model | Primary rated current | Rated load | Aperture (mm) | Description (mm) | Weight (kg) | Materia I | Water-proof |
|------------|-----------------------|------------|------------------|---------------------|----------------|--------------|-----------------------|
| LZCK-55 | 100-1500A | ≤10VA | ф55 | 180×138×52 | 2 | PC | IP65 |
| LMCK185-10 | 300-3000A | ≤25VA | ф185 | 350×283×55 | 4.5 | PC | IP65 |
| LZCK310-10 | 300-600A | ≤10VA | ф50 | ф50 х ф110 х 32 | 1 | Resin | silicon case (option) |
| LZCK322-10 | 30-600A | ≤10VA | ф50 | ф50 х ф110 х 52 | 1.6 | Resin | silicon case (option) |
| LZCK350-10 | 20-600A | ≤25VA | ф50 | ф50 х ф110 х 105 | 3.1 | Resin | silicon case (option) |
| LZCG530-10 | 30-600A | ≤20VA | ф45 | ф45 х ф120 х 65 | 5 | Resin | silicon case (option) |

Split Core Current Transformer | EDITION : 14-02 | Page 2 of 2 Subject to change without notice











