

Datalogger and Gateway

Smart and compact: Our most universal datalogger ever saves power costs



Ethernet connection



Modbus-Ethernet-Gateway



32 MB memory



15 impulse inputs



Temperature input



Threshold value monitoring





Easily integrated anywhere, anytime: the ProData®. Because this datalogger provides you with all the required data, it forms the indispensable basis for your energy management system.

Especially in energy management: you need reliable figures. Without accurate measurements you cannot manage effectively.

ProData® provides you with the figures and measurements you need. Whether electricity or water – gas, steam or pressure: The ProData® datalogger captures and saves all consumption and process data as well as status messages (e.g. switch settings).

You can thus analyse your energy consumption and the operating hours – and monitor switches statuses or faults in buildings or production facilities.

With its Modbus-Ethernet-Gateway, you can connect the ProData® datalogger to Modbus slave devices (e.g. electricity meters).

The advantages at a glance

- You can flexibly integrate master systems via the Modbus-Ethernet-Gateway
- Save your data long-term in the generous
 32 MB memory
- You can save 24 differential energy values and the maximum performance values – for each of the 15 on-board inputs

- Software inclusive (GridVis®-Basic) the data can thus be directly read out and analysed
- 64 independent weekly timers can be individually programmed
- Tariff conversion: You can assign a tariff selection from
 1 to 8 to each digital input

Your universal datalogger for all consumption data

Impressive features

- 15 digital / impulse inputs
- 3 digital outputs, connectable via Modbus, weekly timer, boundary value and temperature monitoring
- Temperature measurement input
- Ethernet interface (Modbus TCP, NTP ...)
- RS485 (Modbus RTU, slave, up to 115 kbps)
- 32 MB flash memory
- Clock and battery function
- 64 weekly timers
- Threshold value monitoring
- Modbus-Ethernet-Gateway functionality
- Saving of minimum and maximum values (with time stamp)
- Configurable records, can be read out via RS485 and Ethernet



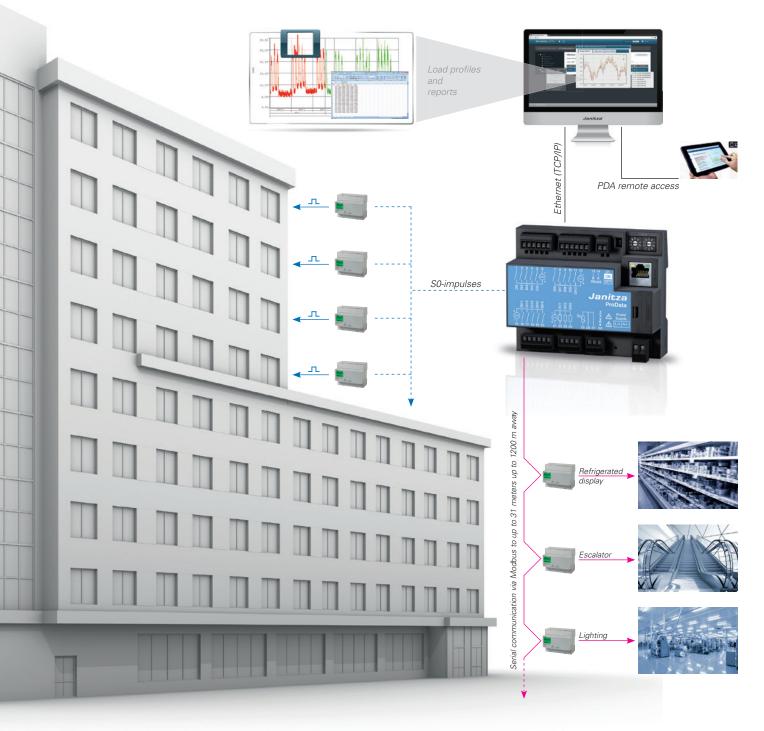
An example of a typical application: intelligent energy management in buildings

You can save between 5 and 30 % of a building's energy consumption via energy efficiency measures. Optimise the heating characteristic, for example, or switch off the ventilation when it is not needed. Practical experience shows, however, that:

buildings must be monitored during operations as something is always changing

 e.g. with new usage, variable usage patterns or ageing of the building technical systems.

With ProData® you notice and manage these changes – and thus support your monitoring system with which you permanently oversee the efficiency of your building.



Ethernet with gateway functionality

Simply and cost efficiently integrated various consumption meters!



The Ethernet connection and communication via Modbus / RS485 guarantee:



- Simple integration in the network
- Rapid and reliable data transfer
- Access to measurement data via various channels

GridVis® EnMS system software

Our powerful, scalable software solution

See your energy: Our GridVis® software acts as an user-friendly energy-monitoring system – and also watches over status measures. Even with the basic version GridVis®-Basic (included in the scope of delivery) you can:

- 1. Program and configure
- Read out, save, display, process, analyse and evaluate measurement data

GridVis® provides technicians and managers the required data to identify

- potential energy savings
- reduce energy costs
- calculate performance indicators
- monitor status messages





Simply integrate your existing meters

You know the situation: Your existing consumption data meters only have impulse outputs or Modbus interfaces. This makes configuring an energy management system into a time-consuming and expensive torture. How can you integrate the old meters into a state-of-the-art measuring system?



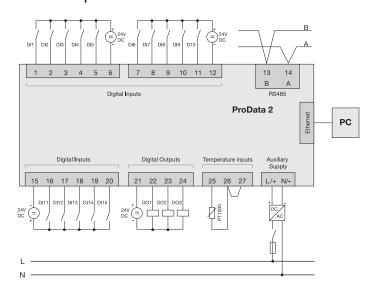
ProData® makes the whole process significantly easier! Now you can have it all! Conveniently capture measurements from a meter with an S0 impulse output. And you also save the costs of purchasing new meters.

Well conceived down to the smallest (yet important) detail

The internal ProData® clock generates precise data and time information for records and events. Even if the external supply goes down, the clock keeps running on its integrated backup battery. The battery is not permanently integrated; you can easily swap it out.



Example of how ProData® can be connected:



The ProData® is the practical person's favourite:

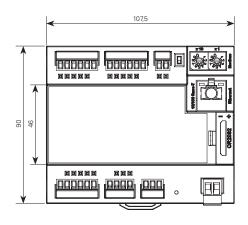
- Wide range power adapter (20 250 VAC, 20 300 VDC)
- Auto-Baud identification of the communication interface
- Screwable plug-in terminals
- Modbus address easily externally resettable
- Rapid top hat rail fixing

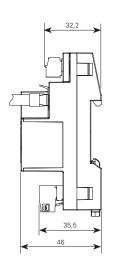
Technical data

52.24.011 1075 x 90 x 46 mm	
approx. 200 g Type Lithium CR2032, 3 V (approved i.a.w. UL 1642)	
300 V CAT II 6 A, char. C (approved i.a.w. UL/IEC) 20 V – 250 V (45 65 Hz) or DC 20 V – 300 V max. 4 VA	
sistant.	
20 V – 30 V DC (SELV or PELV supply) 18 V 28 V DC (typical 4 mA) 0 5 V DC, current less than 0.5 A 25 Hz as per DIN EN 62053-31:1998 (IEC 62053-31:1998 class B)	
PT100, PT1000, KTY83, KTY84	
resistant.	
20 V - 30 V DC (SELV or PELV supply) max. 60 V DC max. 50 mAeff DC max. 20 Hz as per DIN EN 62053-31:1998 (IEC 62053-31:1998 class B)	
9.6 kbps; 19.2 kbps; 38.4 kbps; 57.6 kbps; 115.2 kbps	
RJ45 Modbus gateway TCP/IP, DHCP client (BootP), Modbus/TCP (Port 502), ICMP (Ping), NTP	
+/- 5 ppm in temperature range -40 °C to 70 °C (corresponding to approx. 3 minutes p.a.)	
Accessories	
Article number: 52.24.111	

^{*} External resistor required

Small size, big technology





The applications of the ProData® are virtually limitless – thanks to

- highly compact dimensions
- many practical features
- extreme user-friendliness

Janitza electronics GmbH Vor dem Polstück 1 D-35633 Lahnau Germany

Tel.: +49 6441 9642-0 Fax: +49 6441 9642-30 info@janitza.com www.janitza.com



Article no.: 33.03.648 • Doc no.: 2.500.054.2 • Version 09/2015 • Subject to technical alterations.

