SD 01B04T02-02E

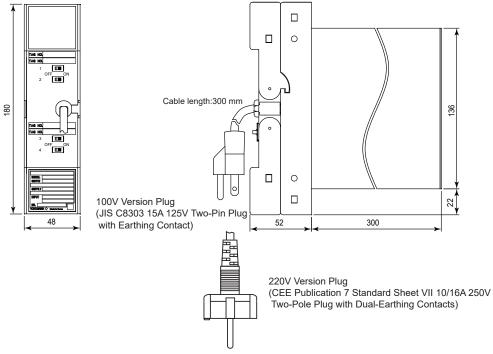
<External Dimensions>

Trigonometry

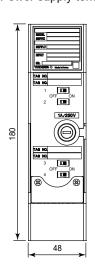
Unit: mm

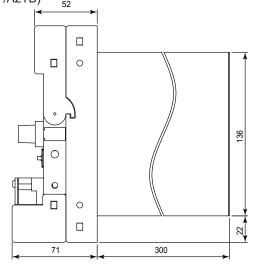
General tolerance = ±(value of tolerance class IT18 based on JIS B 0401-2016) / 2

Power supply plug type



Power supply terminal type(option /TB or /A2TB)





Power supply terminal block

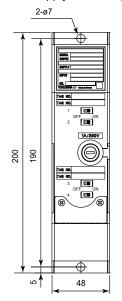


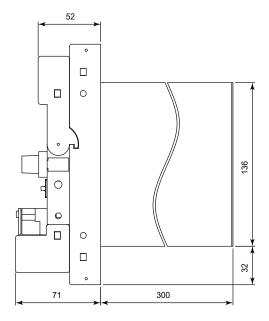
Power and Ground Terminal connection (Connection screw: M4)

Symbol	Description			
L	+ > Power supply			
N	- Fower supply			
≐	Ground			



Power supply terminal type(option /REK)





Power supply terminal block


Power and Ground Terminal connection (Connection screw: M4)



Symbol	Description			
L	+ > Power supply			
N	- Fower supply			
늘	Ground			

Weight SDBS Body: Rack Case: 0.7 kg

Terminal arrangement



Terminal Connections (Screw: M4)

Terminal Designation	Description			
А	+	Output 1 (Transmitter 1)		
В	-	Output 1 (Transmitter 1)		
С	+	Outrat 2 (Terransition 2)		
D	-	Output 3 (Transmitter 3)		
F	+	> 0.1 10/T ''' 0		
Н	-	Output 2 (Transmitter 2)		
J	+	> 0 + 14/T		
К	-	Output 4 (Transmitter 4)		

Do not connect to the output terminal when the terminal is not in use.

Terminal Connections (Screw: M4)

		'	,
Terminal Designation	Description		
1	+	\	Transmitter 1 (Input 1)
2	-		Transmitter 1 (input 1)
3	+	>	T '' 0 (10)
4	-		Transmitter 3 (Input 3)
5	+	>	T
6	-		Transmitter 2 (Input 2)
7	+		
8	-	>	Transmitter 4 (Input 4)