



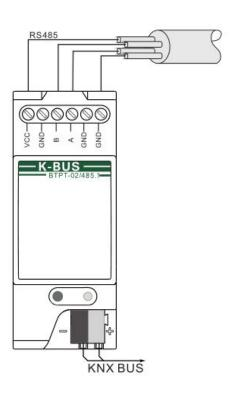
K-BUS® RS485/ KNX Bidirectional Converter

User manual-Ver.1.3

BTPT-02/485.1

KNX/EIB Intelligent Installation System





Contents

1. Summary	3
2. Technical data	4
3. Circuit Diagram and Dimension Diagram	6
3.1 Dimension Diagram	6
3.2 Circuit Diagram	
4. Project Design and Programming	7
5. Setting Description of Configuration Software	7

GVS K-BUS® KNX/EIB

RS485/KNX Bidirectional Converter

1. Summary

The RS485/ KNX Bidirectional Converter is designed for intelligent building control system, which supports

bidirectional communication. It has built-in 2000V ESD protection. Because of RS485 Bus and EIB bus

following different protocol and working principle, a converter is needed to make sure their communication.(EIB

bus is a standard bus control system with peer control method; while RS485 bus adopts the traditional master-slave

control method). This device can connect the devices from the RS485 bus and EIB Bus into one network system.

Here is the way of controlling the KNX devices from the EIB bus by devices from RS485 bus.

First, using the configuration software to set the protocol. Then the devices from the RS485 bus send the

telegram to the RS485/ KNX Bidirectional Converter. Third the converter transfer it into the telegram that can be

delivered in the EIB bus; vice verse for controlling the devices from the RS485 bus by KNX devices

The functions of the RS485/ KNX Bidirectional Converter are summarized as follows:

Free setting of the RS485 communication interface

> By the configuration software of setting the telegram receiving and transferring.

Converting the telegram from the RS485 bus to the KNX/EIB telegram, and sending to the KNX/EIB system,

to control the KNX devices.

Converting the telegram from the KNX/EIB bus to the RS485 telegram, and sending to the RS485 system, to

control the RS485 devices.

RS485 telegram supporting 1-64 byte, the format can be self-defined.

RS485 telegram supporting 0-32byte ACK report, the format can be self-defined.

Supporting 1 bit,2 bit,4 bit,6 bit,1 byte,2 byte KNX group address writing.

Supporting converting the RS485 telegram to KNX/EIB telegram, including reading and writing.

Supporting RS485 telegram to be converted into 1 byte KNX/EIB telegram, which can do the calculation of

plus and minus.

Supporting converting KNX/EIB telegram to RS485 telegram, including reading, writing and responding.

Supporting max.512 pieces conversion between the RS485 and KNX/EIB telegram, max 256 group is

supported for 1byte KNX/EIB plus and minus telegram.

This manual provides technical information as well as assembly and programming in detail about the RS485/KNX Bidirectional Converter for users, and explains how to use the converter by the application examples.

The RS485/KNX Bidirectional Converter is a modular installation device. It can be installed in the distribution board on 35 mm mounting rails according to EN 60 715. The device adopts screw terminal to achieve the RS485 bus connection. The RS485/KNX Converter is connected to the KNX/EIB system using EIB bus connection terminals, and no need any extra voltage supply.

The RS485/KNX Bidirectional Converter is able to use the Engineering Tool Software ETS (ETS3 or later) with a VD4 file to allocate the physical address and use the configuration software to set the other parameters. When using the ETS for downloading physical address, there is no need of setting the other parameters in the database.

2. Technical data

(8620) 39338986

Tel.:

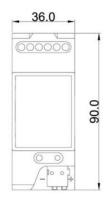
CVS	K-BUS®	KNX/EIB
(TVO	N-DUS	DINA/ DID

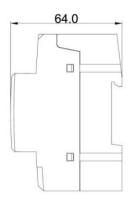
RS485/KNX Bidirectional Converter

Operating and display elements	Red LED and push button	For assignment of the physical address	
	Green LED flashing	Indicate the device running normally(OK)	
Temperature range	Operation	−5 °C + 45 °C	
	Storage	−25 °C + 55 °C	
	Transport	− 25 °C + 70 °C	
Ambient condition	Humidity	<93%, except dewing	
Design	Modular installation device, on 35 mm Din rail, to DIN EN 60 715		
Interface protection	Built-in 2000V ESD protection		
Baud rate	4800~115200 bps		
Transmission range	< 1 KM		
Transmitting media	Twisted pair or shielded wire		
Working mode	Asynchronous half-duplex differential transmission		
Dimensions	90×36×64mm (H×W×D)		
Weight	0.1KG		

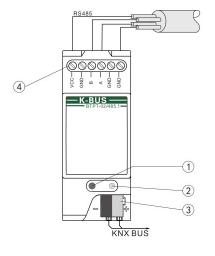
3. Circuit Diagram and Dimension Diagram

3.1 Dimension Diagram





3.2 Circuit Diagram



- ① Programming button
- ②Programming LED, red LED for assigning the physical address, green LED for indicating the application layer works normally
- ③ KNX / EIB bus connection terminal
- 4 RS485 bus connection terminal

(8620) 39338986

Tel.:

4. Project Design and Programming

Overview of the function:

Protocol for RS485 is configured according to users' requirements, which won't be restricted by limited protocol, and maximum configured to 512 KNX telegrams converted by 485, 256 groups connected increasing/decreasing KNX telegrams(1 byte) converted by 485, and 512 KNX telegrams(writing, reading, response) be converted to 485 telegram. Each 485 telegram can configure the length from 1 byte to 64 byte, and 0 to 32 byte response telegrams. Each KNX telegram can configure data type of 1 1 bit,2 bit,4 bit,6 bit,1 byte, 2 byte.

485 converts KNX telegrams(writing, reading)

It is mainly used for 485 telegram(writing, reading) converting into KNX telegram, which is used to control KNX/EIB devices. Meanwhile, there is another function, which is used to feedback telegram to KNX/EIB, and update the status of KNX devices.

485 converts KNX(1 byte)

It's mainly used for 485 to control KNX/EIB 1 byte communication object, such as, controlling dimming, the change of sound volume. One "plus" telegram is used to send value which starts from the minimum, while adding interval, each "plus" telegram being sent, will accumulate to the maximum value. The gateway will save the current value. Similarly, when sending "Minus" telegram, it will send decreasing telegram, and decrease from saving to gateway value.

KNX telegram(writing, reading, response) converts 485 telegram

It's mainly used for KNX telegram(writing, reading, response) converting into corresponding 485 telegram, and also be used as feedback status, sending to 485.

5. Setting Description of Configuration Software

Please refer to the User Manual of the RS485/KNX Bidirectional Converter Configuration Tool.

(8620) 39338986

Tel.:

Fax: