# FA01Wind Speed Sensor

# KUANKER





This product is an ecnomic type maintenance free wind speed sensor. It adopts compact design, has light weight, low power consumption, low starting threshold, various signal output for option.

Application: wind monitoring and wind data collection for engineering machinery, container cranes, mines, power plants and so on.

CMC License for Manufacturing Measuring Instruments has been approved.

## Features

- Adopt non-contact magnetic measuring technology, high anti-interference ability and reliablility.
- Wide wind measuring range, low startingthreshold.
- Wind cup and housing adopts maze structure connection design.
- Modular design, ease to mount and maintain on site, suit to various industries and application.
- Fault tolerant design, product not damage in wrong wiring connection.
- Multistage lightning surge design.
- Wide voltage design.

## **General Specifications**

Electrical		Mechanical	
Rated voltage	DC5V~30V <sup>1</sup>	Housing material	PC+ABS
Operating current	Max. 35mA	Wind cup	PC+ABS
Lightning surge	IEC61000-4-5 4kV /2kA	Bearing	SS440C
Electrostatic	IEC61000-4-2 air discharge 16kV	Humidity	0%~100%RH
	IEC61000-4-2 contact discharge8kV	Operating temperature	Ta-40℃~+70℃
		IP rate	IEC60529 IP65
		Wiring	Aviation socket <sup>2</sup>
		Housing color	Black RAL9005
		Weight	0.2 kg
Meteorological			
Starting threshold	≤0.5m/s Vu=20 ℃		
Anti-wind level	>70m/s		

Anti-wind level	>70m/s
Range	0~60m/s <sup>3</sup>
Accuracy	$\pm 0.5$ m/s (V <sub>L</sub> <5m/s)
	±3% (V <sub>L</sub> >5m/s)
Resolution	0.1m/s
Recordinent	

1. Rated voltage, see How to Order.

2. Default lead cable length is 3 meters.

3. Measuring range, see How to Order.



## FA01Wind Speed Sensor

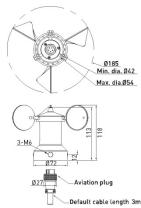
# KUANKER

Ø185

Default cable length3m

### Mounting dimensions

Unit: mm



Mast tube mount

Connect and fix the aviation plug and socket.
Mount product on the top of equipment with 3 nos. M6 screws.

Caution: Mount theproduct on aflat surface, fix it well, prevent drop.

### Wiring diagram



9

Signal

3

ſΠ

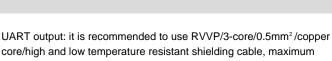
5

VCC

1

GND

(2)



communication distanct is 200m.

G3/4" thread mount

1. Fix product with 2 nos. G3/4" thread

Caution:

Product must be fit with Nanhua FA101C wind data display.
Blue wire is the signal line, marked as *Signal*, indicates the wind speed signal ouput.

3. Actual communication distance is in accordance with onsite environment.

hread length3

Splint thicknes

RS485 signal output: it is recommended to use RVVP/4-core/0.5mm<sup>2</sup>/copper core/high and low temperature resistant shielding cable, maximum communication distanct is 1000m.

Caution:

1. Greensignal line be marked as A<sup>+,</sup>Blue signal line be marked as B<sup>-</sup>.

2. Actual communication distance is in accordance with onsite environment.

4-20mA current signal output: it is recommended to use RVVP/3-core/0.5mm <sup>2</sup>/copper core/high and low temperature resistant shielding cable, maximum communication distanct is 1000m.

Caution:

1. Blue wire is the signal line, marked as Signal, indicates the wind speed signal ouput.

2. Actual communication distance is in accordance with onsite environment.

NPN signal output: it is recommended to use RVVP/3-core/0.5mm<sup>2</sup>/copper core/high and low temperature resistant shielding cable, maximum communication distanct is 1000m.

Caution:

Blue wire is the signal line, marked as *Signal*, indicates the wind speed signal ouput.
Actual communication distance is in accordance with onsite environment.

Caution:

1. Ensure cable connection is correct before power on.

2.Cable shield layer and housing must be well grouded.

3. Its suggested to return product to facotry for calibrating every 18 months.

# FA01Wind Speed Sensor

# KUANKER

#### **UART Protocol**

Baud rate:

300bit/s, 8bit data, no parity check, one stop bit, signal amplitude0~VCC.

Data definition: auto-output a frame per 1s, total 6 bytes.

0xAA	0x03	0xXX	0xXX	0x00	checksum
------	------	------	------	------	----------

### RS485 protocol

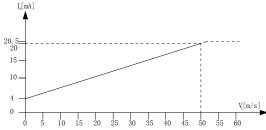
Baud rate: 4800bit/s, 8bit data, no parity check, one stop bit.

### Query wind data

Command: 21H 04H 00H 06H 00H 01H D6H ABH Response: 21H 04H 02H xxH xxH CRCL CRCH Byte definition:

21H is slave address in the command, 04H is function code,00H, 06H are the high and low address of the first register,00H, 01H are the high and low quantity of register, ABH, D6H are the high and low of previous six bytes' CRC check code.

Current signal output curve:



## How to Order

Byte definition: 0xAA is synchronoushead, 0x03 is message length, nexttwo bytes combine a word which indicate wind speed,checksum=0x03+0xXX+0xXX+0x00, indicate checksum. For example: 0xAA 0x030x00 0x6A 0x000x6D Wind speed is 0x006A = 10.6m/s(data is binary number, convert to decimal number indicate wind speed) Checksum is 0x6D=0x03+0x00+0x6A+0x00

#### Caution:

1. Product output signal only, signal transmittion distance is maximum 200m by usinglow baud rate.

2 .Product must be fit with Nanhua FA101C wind data display.

21H is salve address in the response, 04H is function code, 02H is byte, xxH, xxH are high and low byte of returned wind speed data, e.g. 01H, 31H it is 305, indicate wind speed 30.5m/s, CRCH, CRCL are high and low of previous five returned bytes' CRC check code.

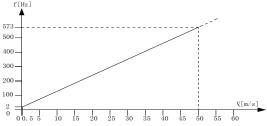
#### Additional instruction:

1. One RS485 bus connect to only one wind sensor.

2. Error address and command not be responsed.

3. CRC chek uses ANSI CRC16: polynomial is X16+X15+X2+1.

NPN signal outputcurve:



P/N	Model	Rated voltage	Signal output	Mount
1000054-001	FA011	DC18V-DC30V	UART, Baud rate 300bps	Ø54 mast tube mount, 5-pin aviation scoket
1000054-002	FA013	DC18V-DC30V	4-20mA current, 0-60m/s	Ø54mast tube mount, 5-pin aviation scoket
1000054-004	FA013	DC18V-DC30V	4-20mA current, 0-60m/s	G3/4thread mount, 3-core lead cable (L=3m)
1000054-012	FA013	DC18V-DC30V	4-20mA current, 0-30m/s	G3/4thread mount, 3-core lead cable (L=3m)
1000054-007	FA013	DC18V-DC30V	4-20mA current, 0-30m/s	Ø54mast tube mount, 5-pin aviation scoket
1000054-005	FA014	DC5V-DC30V	RS485, modbus protocol, Baud rate4800bps	Ø54 mast tube mount, 5-pin aviation scoket
1000054-010	FA014	DC5V-DC30V	RS485, modbus protocol, Baud rate 4800bps	G3/4thread mount, 4-core lead cable (L=3m)
1000054-008	FA015	DC5V-DC30V	NPN, Open Collector, 0-60m/s, 0-1221Hz, 0m/s=0Hz, 60m/s=1221Hz,	Ø54mast tube mount, 5-pin aviation scoket
1000054-009	FA015	DC5V-DC30V	NPN, Open Collector, 0-60m/, 2-573Hz, 0m/s=2Hz, 60m/s=573Hz,	Ø54mast tube mount, 5-pin aviation scoket
1000054-011	FA015	DC5V-DC30V	NPN, Open Collector, 0-60m/s, 0-600Hz, 0m/s=0Hz, 60m/s=600Hz,	Ø54mast tube mount, 5-pin aviation scoket

Thanks for choosing our products, NANHUA Electronics is the professional brand of signal transmission and high quality industrial lighting which is trusted and loved by global users from various industries. Read and understand these instructions completely and carefully. Wrong installation and operation may lead to fires, electric shock, and others. Due to our continued efforts to improve our products, product specifications are subject to change without notice. ©NANHUA Electronics Co.. Ltd. All rights reserved.www.nanhua.com