



What is HDL Eco solution?

To address the sore points of the traditional wiring method, such as high wiring costs and long commission period, HDL has developed a full range of flush-mounted controllers and power interfaces for the market. Due to the installation methods, the system can be easily installed to reduce costs in time and human power, and save plenty of wiring materials. Meanwhile, the solution also ensures flexibility and the ability to customize. That's why we name it Eco solution.



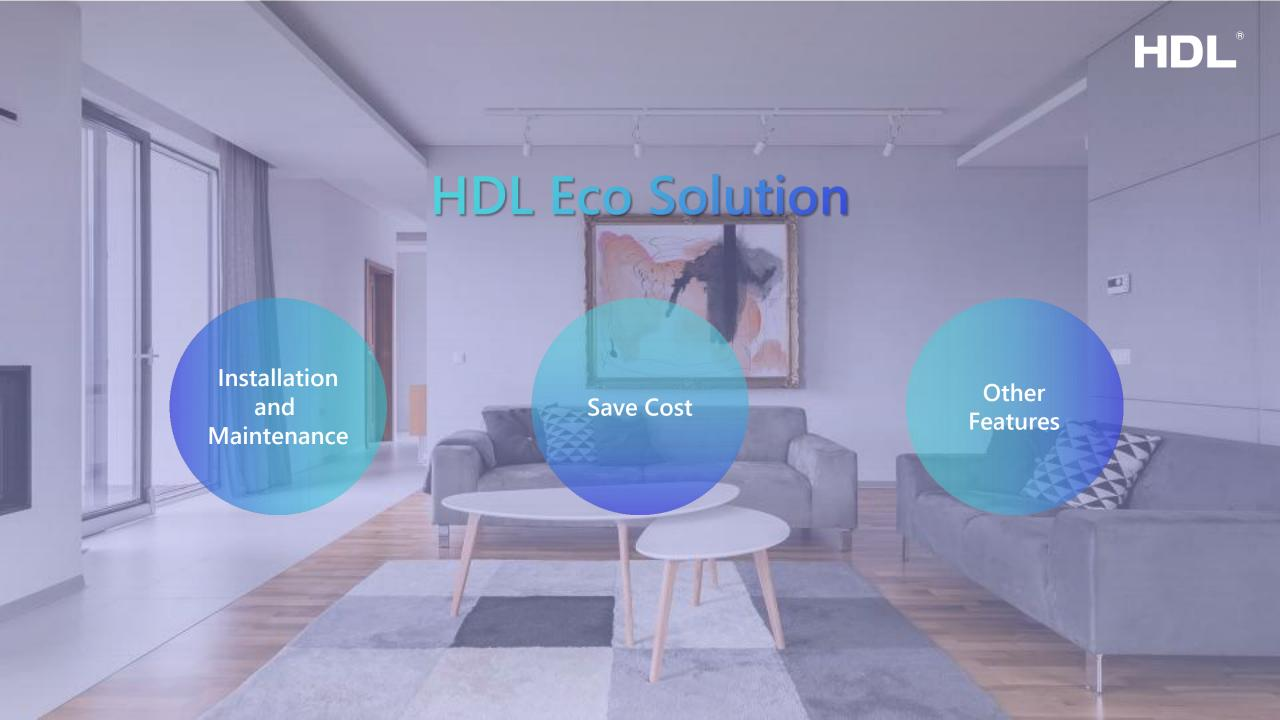
What can we benefit from an Eco solution?



These are some pain points of the standard wired solution we keep encountering.

- A large number of DB installed devices. Larger DB, and space are required for installation.
- Complicated wiring method.
- High wire and pipe cost and labor cost.
- Lack of flexibility. Unable to be extended and adapted to new needs if the DB is full.







Installation and Maintenance



Easy to install

There are two kinds of products with different wiring methods in eco solutions, both of which are easy and cost-effective. You are free to choose the different installation methods according to the actual situation.



Flush-mounted Controller



Power Interface



Flush-mounted Controller

The controllers can be installed in the wall and ceiling with 86 wall boxes so as to simplify the wiring.





With the flush-mounted controllers, you can choose HDL non-smart control panels or integrate any third-party control panels(dry contact type) in the projects.



Third-party control panels (dry contact type)

HDL non-smart control panels

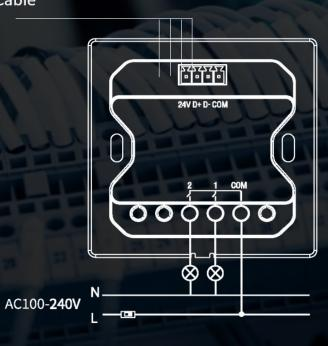


Relay power interface

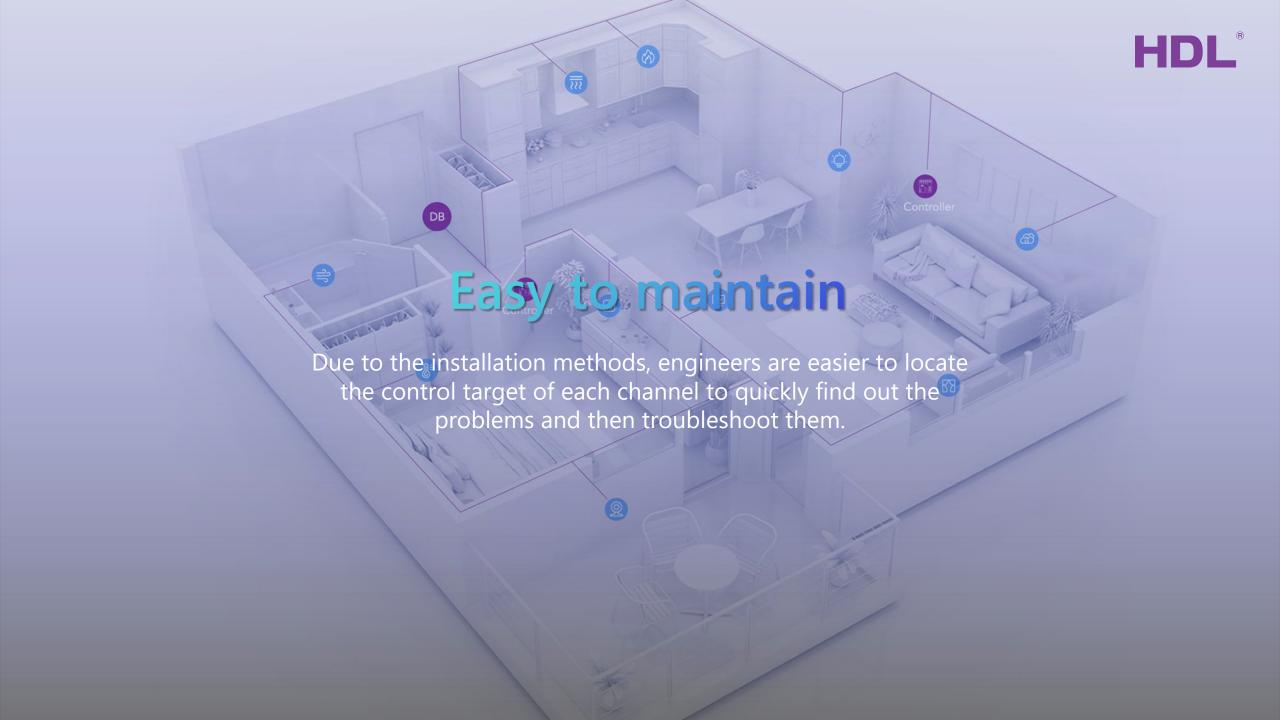
The power interfaces with dry contact can be easily matched with various types of control panels, including touch display and push-button panels.



Buspro Cable



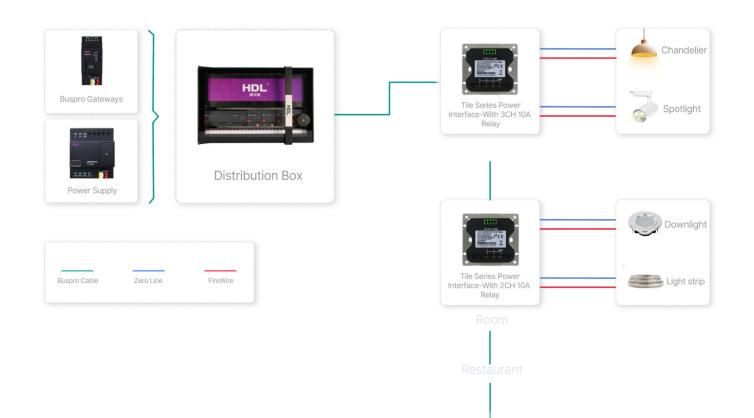
Note: It is not suitable for EU wall box





Reduce the design communication

Differing from the standard solutions, the wiring diagram of the Eco solution is much easier to understand as the diagram for strong current. Therefore, the solutions reduce the communication cost between the designers and electricians.





Save Cost

Take an apartment as an example



Reduce the wiring



Reduce the time and human cost

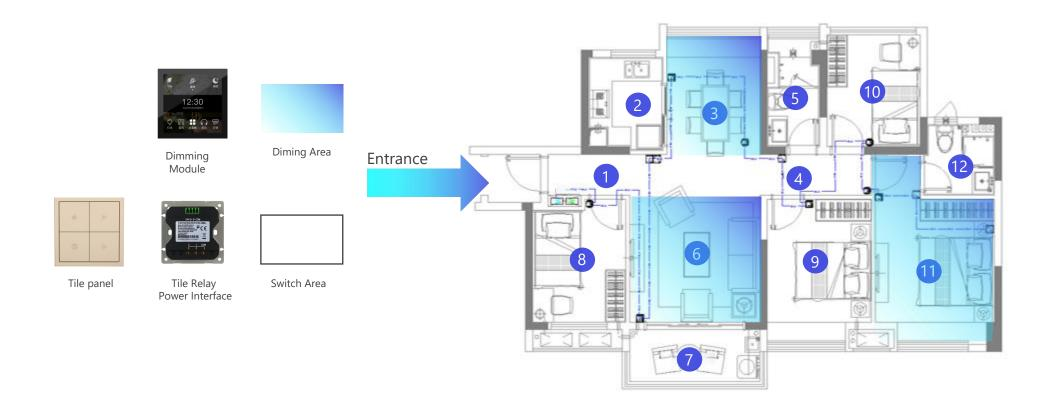


Less devices



☐ This is a lighting control solution for a 146 sqm apartment.

The apartment has 4 bedrooms and a living room, and it has 3 dimming areas, and 7 switching areas.

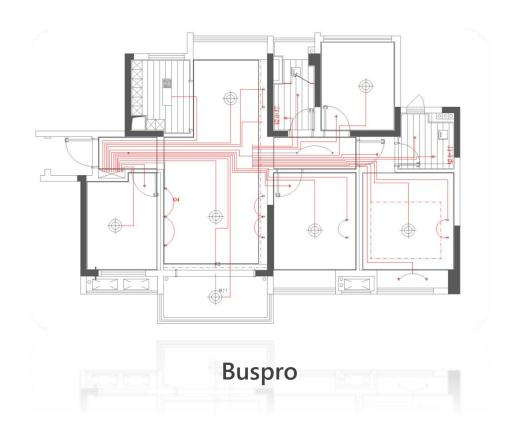


- 1 Hallway
- 2 Kitchen
- 3 Dining Room
- 4 Corridor
- 5 Wash Room
- 6 Living Room
- 7 Balcony
- 8 Elders' Room
- 9 Child Room 1
- 10 Child Room 2
- 11 Master Room
- 12 Main Bathroom



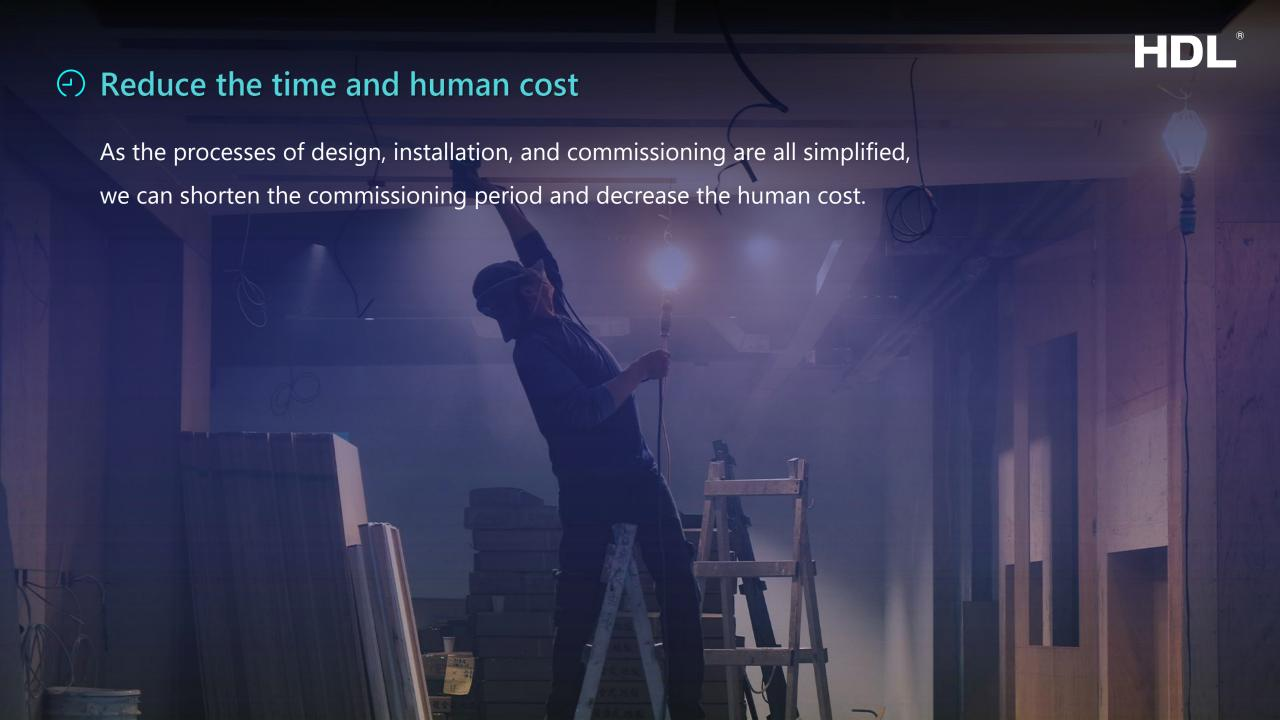
○ Reduce wire and pipe cost

According to the floor plan, the wire cost in the Eco solution is 60% less than that in the standard wired solution, so does the pipe.











Reduce equipment and device cost

With the controllers installed in the 86 wall box, you can purchase the relatively cheap control panels (dry contact type) for the system. On the other hand, fewer devices being installed in the distribution box also help reduce its size.





Other features of the Eco Solution



Compatibility and Openness

HDL Eco solution is compatible with third-party systems. The users can integrate other devices for more features.





























Product Portfolio

Distributed System Modules & Panel Power Interfaces



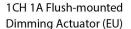
Flush Mounted Actuators

HDL offers the actuators that run on Buspro or KNX system, which can be categorized into relays and dimmers.



HDL[®] | buspro







3CH 10A Flush-mounted Switching Actuator



1CH 16A Flush-mounted Switching Actuator (EU)



2CH 10A Flush-mounted Switching Actuator (EU)



IR Transmitter with Current Detection



4 CH IR Emitter with Current Detection



4 CH Dry Contact Module



8 CH Dry Contact Module





1CH 1A Flush-mounted Dimming Actuator (EU)



3CH 10A Flush-mounted Switching Actuator



1CH 16A Flush-mounted Switching Actuator (EU)



2CH 10A Flush-mounted Switching Actuator (EU)



Infrared Emitter



4-Zone Dry Contact Module



8-Zone Dry Contact Module



Power Interfaces

There are 8 power interfaces suitable for various types of panels. They are divided into Tile series and regular models.

The Tile Series Power Interface can be matched with the Tile series panels, while the regular with HDL iTouch panels, Granite panels and others. The power interfaces with relays/dimmer also help directly control the targets.



HDL® | buspro



Power Interface-With 2CH 10A Relay



Power Interface-With 3CH 10A Relay



Tile Series Power Interface-With 2CH 10A Relay



Tile Series Power Interface-With 3CH 10A Relay





Power Interface-With 2CH 10A Relay



Power Interface-With 3CH 10A Relay



Tile Series Power Interface-With 2CH 10A Relay



Tile Series Power Interface-With 3CH 10A Relay