

Power analyzers

AVAILABLE IN TWO FORMATS

DIN rail



Panel



CVM power analyzers with expansion modules.

KEY FEATURES

Installation in DIN Rail or Panel

A wide range of devices in different formats for installing on any type of surface.

Control with inputs/outputs

Circutor analyzers have inputs for reading pulses from different energy sources or for checking a status (sensors, protection devices, etc.), and outputs for generating alarms for any instantaneous parameter.

Power quality management

Monitors power quality as per IEC 61000-4-30, detects and records voltage events (Overvoltages, dips and interruptions), transients and monitors the CBEMA, ITIC and SEMIF47 curves.

Solutions for Medium and Low Voltage

Especially designed to be connected in any type of power network, whether Low or Medium Voltage, adapting to the needs of each installation.

Communications

Can be integrated into communication systems in different ways, such as RS-485, Ethernet or Wi-Fi with various protocols available.

Compliant with the ISO 50001 Standard

Devices adapted to the requirements specified in the standard, recording any type of energy consumption, from any source, separated by tariffs, type of use or zone.



Flexible sensors to measure current (FLEX).



Expandable with multiple inputs/outputs

Version with EMSi system NEW

New complete range of self-detectable **Line** devices. Easy set-up without the need to connect power supply or communications cables.

Calculate financial costs

The analyzers show the cost associated with any type of energy consumption, both general and that associated with production processes.

Energy Efficiency Measures

Monitor data to improve energy efficiency and environmental management. Circutor devices show CO₂ emissions, adapting to the agreements established to preserve the environment.

FLEX versions

Devices that can be installed without the need to interrupt or shut off the electrical supply, thanks to the use of ${\it FLEX}$ flexible clamps.

Modular and expandable solutions

Grow your measurement equipment by adding new features, thanks to expansion modules that are connected in the same enclosure.

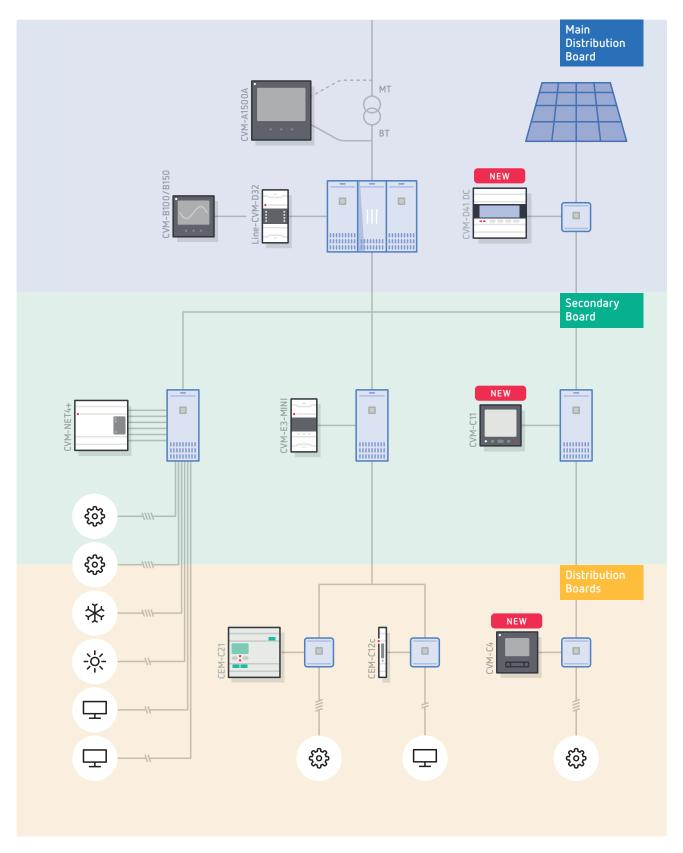
Free Test Report Center

Download your test reports of Circutor analyzers for free from testreport.circutor.com



Power analyzers for any point in the installation

WHERE TO INSTALL THE ANALYZERS



Full range of power analyzers

QUICK SELECTION

Installation in PANEL Three-phase with indirect connection 96x96 mm 144x144 mm ITF (.../5 A; .../1 A) ITF (.../5 A; ... /1 A) MC (.../250 mA) FLEX sensors ITF (.../5 A; .../1 A) + MC (.../250 mA) FLEX sensors Modbus RTU Modbus RTU / BACnet Modbus RTU / BACnet / Webserver / HTML5 / XML RS-485 Ethernet (Web server) + RS-485 2 Digital outputs + 2 Relay outputs + 2 Digital inputs Neutral current + 31st harmonics Neutral current + 50th harmonics Neutral current + 63rd harmonics 31st harmonics Power quality Expandable Datalogger (optional) Datalogger CVM-C4 CVM-C11 CVM-C10 CVM-C10 CVM-B100 CVM-B150 CVM-A1500 CVM-A1500A CVM-A1500 CVM-A1500A -ITF-485-ICT2 -ITF-IN-485-ICT2 -MC-485-ICT2 -FLEX-IN-485-I2 -ITF-485-ICT2 -ITF-485-ICT2 -ITF-485-ICT2 -ITF-485-ICT2 -FLEX-485-ICT2 -FLEX-485-ICT2

DIN rail installation

| AC networks | | | | | | | | | | DC networks |
|------------------------|-----------------------|---|---------------------------------------|--------------|------------------------------------|--------------|--------------------------------------|------------------------------------|----------------------------|--|
| Direct single-phase | Direct three-phase | | Indirect three-phase | | | | Single-phase (12) Three-phase (4) | | | Indirect single-phase |
| Direct 100 A | Direct 65 A | | ITF (/5 A;/1 A) or MC (/250 mA) | FLEX sensors | ITF (/5 A;/1 A) or MC (/250 mA) | FLEX sensors | ITF (/5 A;/1 A) + MC (/250 mA) | ITF (/5 A;/1 A) or MC (/250 mA) | MC (/250 mA) | Shunt (DC) |
| Modbus RTU | - Modbus RTU | | Modbus RTU / BACnet | | Modbus TCP | | | | | |
| RS-485 | - | | RS-485 | | Ethernet / Wi-Fi | | RS-485 | | | |
| - | 1 Digital output | | 1 Digital output + 1 Digital input | | - | | 2 Digital outputs | | 4 Digital outputs | 2 Digital outputs + 1 Analogue output + 2 digital inputs |
| | | | - | | | | Expandable - BUS Line | | - | |
| - | | | 31st harmonics | | | | 40 th harmonics | - | 15 th harmonics | - |
| - 0 | |) ; ; ; ; ; ; ; ; ; ; ; ; ; ; ; ; ; ; ; | Took at 1 | 1000 as 1 | Total and | 'sand as.' | Property 17th | Croster (to a) | COMM | 0372 23 81111 |
| CEM-C12c | CEM-C21 | | CVM-E3-MINI | | | | Line-CVM-D32 | CVM-NET | CVM-NET4+ | CVM-D41 DC |

-ITF-WiEth -MC-WiEth

-FLEX-WiEth Line-CVM-D32

-ITF-485-C2

-ITF-485-IC -MC-485-IC

-FLEX-485-IC

-485- T1

CEM-C12c


- DC mA -DC V

-ITEMC-

RS485-C4


Power analyzers for AC networks













ENERGY MEASUREMENT AND MANAGEMENT

Power analyzers for AC networks



ENERGY MEASUREMENT AND MANAGEMENT
Power analyzers for DC networks





Power analyzers for AC networks














ENERGY MEASUREMENT AND MANAGEMENT Measurement transformers



ENERGY MEASUREMENT AND MANAGEMENT Accessories for communications



Power analyzers for AC networks





ENERGY MEASUREMENT AND MANAGEMENT

Power analyzers for DC networks






ENERGY MEASUREMENT AND MANAGEMENT

Accessories for communications





Current transformers to analyze AC networks

TD

Closed-core transformers

- From 40 A to 4000 A
- I .../5 A; .../1 A or.../250 mA
- I DIN connection Panel or busbar/cable
- I Sealable
- I Flange fastening
- I Encapsulated (optional)
- I Low losses



TO

Open-core transformers

- I From 100 A to 1000 A
- I .../5 A ; .../1 A or.../250 mA
- I DIN connection/Panel or busbar/ cable
- I Button release to open
- I Sealable
- I Low losses



MC1

Efficient single-phase transformers

- I Single-phase connection
- From 50 A to 2000 A
- I Diameter from 20 mm to 80 mm
- I .../250 mA
- I Triple scale
- I Small size



MC3

Efficient three-phase transformers

- I Three-phase connection
- From 63 A to 250 A
- I Diameters (7.1/14.6/26 mm)
- I .../250 mA
- I Easy installation
- I Optimized space



ENERGY MEASUREMENT AND MANAGEMENT

Software

Line-EDS-iMonitor

Integrated solution for monitoring consumptions and photovoltaic generation for facilities and public administrations

- I Instantaneous power graph: Network demand, generation and consumption
- I Instantaneous power graph per load or type of consumption
- I Energy accumulated during the current month
- I Consumption graph in useradjustable period
- Power trend graph (last 24h, day, week, month or year)
- I Instantaneous solar radiation
- I Outside temperature
- I Weather forecast
- I Monthly savings
- I Lower CO₂ emissions
- I Interactive images of the installation
- I Export dashboards to corporate website
- I Monitor consumption and status of electric vehicle chargers.



PowerStudio SCADA

Energy Management Software

Data control and acquisition system with real-time monitoring, reporting, alarm management and SCADA interface to create simple diagrams. The main features are as follows:

- I Creation of databases
- I Event log
- I Energy cost management
- I Energy balance
- I Energy consumption ratio
- I Consumption reports
- I Alarm tables
- I Energy quality management
- I Compatible with other SCADA programs on the market
- I Analysis and management of
- I Energy/production ratio
- Cost/production ratio I Essential tool for the
- ISO 50001 certification.





Vial Sant Jordi, s/n 08232 Viladecavalls Barcelona (Spain) t. +34. 93 745 29 00 info@circutor.com



C2M5G3