# **Drawings**

## Model SDBT (Style S) Distributor

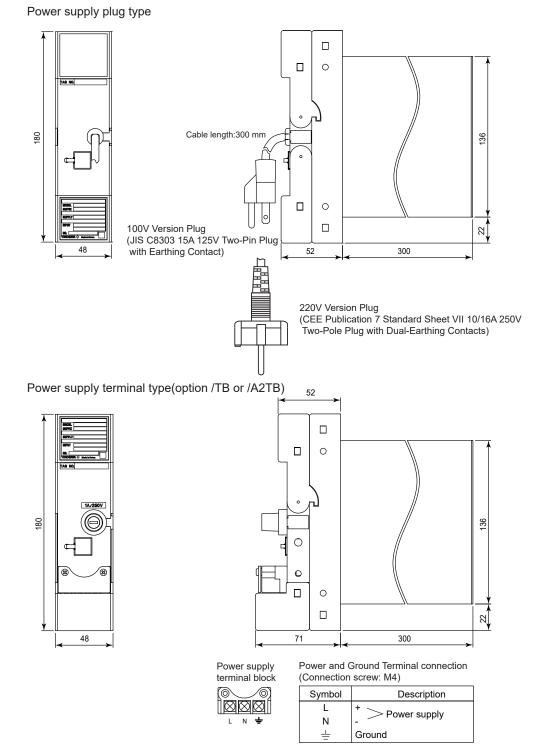
## YEWSERIES 80

### SD 01B04T01-02E

### <External Dimensions>

Trigonometry Unit: mm

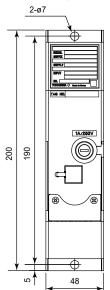
General tolerance =  $\pm$ (value of tolerance class IT18 based on JIS B 0401-2016) / 2

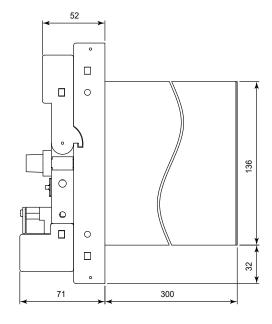




All Rights Reserved, Copyright o 2019, Yokogawa Electric Corporation. Subject to change without notice. Printed in Japan.

Power supply terminal type(option /REK)







Terminal Connections (Screw: M4)

Power and Ground Terminal connection (Connection screw: M4)

	Symbol	Description
<b>₽</b>	L	$^+$ $>$ Power supply
=	N 	Ground

Weight SDBT Body: 0.7 kg Rack Case: 1.0 kg

#### Terminal arrangement



Terminal Designation	Description			
A	+ Output1(1 to 5 V DC)			
В	-			
С	+ > Output3(4 to 20 mA DC) <sup>(+1)</sup>			
D	- Outputs(4 to 20 mA DC)( *)			
F	+			
н	- Output2(1 to 5 V DC)			
J				
К				
Do not connect to the output terminal when the terminal is not in use.				

Do not connect to the output terminal when the terminal is not in use. Note1: For SDBT-21 type only.

#### Terminal Connections (Screw: M4)

Terminal Designation	Description
1	+ Tronomitter/lanut)
2	- > <sup>Transmitter(Input)</sup>
3	
4	
5	
6	
7	сом(*2)
8	

Note2: Common for connection of intrinsic safety barrier.